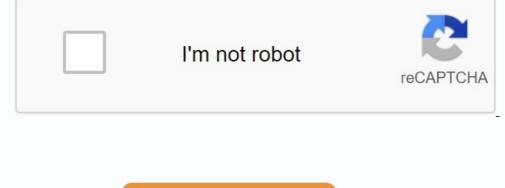
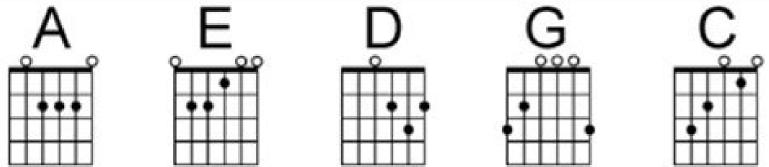
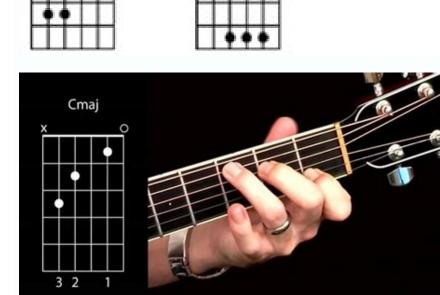
A major guitar












B

www.rhythmguitarzero2hero.co





The guitar chord is very common. This is one of those chords that continues to appear in all musical styles. In this free lesson you will learn: How to play guitar style. In this free lesson you will learn: How to play guitar style. In this free lesson you will learn: How to play guitar style. In this free lesson you will learn style. In this free lesson you will "How to read guitar chords in 60 seconds" if you don't understand the picture above. It will explain everything!) We play the guitar pretty simple (compared to some other chords in 60 seconds" if you don't understand the picture above. It will explain everything!) We play the guitar pretty simple (compared to some other chords in 60 seconds" if you don't understand the picture above. It will explain everything!) We play the guitar pretty simple (compared to some other chords in 60 seconds" if you don't understand the picture above. It will explain everything!) We play the guitar pretty simple (compared to some other chords in 60 seconds" if you don't understand the picture above. It will explain everything!) We play the guitar pretty simple (compared to some other chords in 60 seconds" if you don't understand the picture above. It will explain everything!) We play the guitar pretty simple (compared to some other chords in 60 seconds" if you don't understand the picture above. It will explain everything!) We play the guitar pretty simple (compared to some other chords in 60 seconds" if you don't understand the picture above. It will explain everything!) We play the guitar pretty simple (compared to some other chords in 60 seconds" if you don't understand the picture above. It will explain everything is a second Chords on the Guitar. Squeeze your fingers as much as possible - try to create 1 "block" that can row in one motion. It's important to wiggle your fingers (where your fingers is should touch the neck at an angle of 90 degrees. Practice the 12 easiest chords for beginners with the help of our famous free guide. Don't worry. Make music. < Learn 12 hands-on versions. < This is our most popular guide to quickly improve chord keeping proficiency skills. Our Guitar Playing Lessons will make you the best guitarist: Click here to learn about our Guitar Playing Lessons - Easy Ways to Play Chords. I advise my new students to play an easier version of A. This very simple chord is called "ASUS2" and it looks like this: ASUS2 is a great learnable version of the A chord and serves as the perfect stepping stone to play the full A chord. The best light version of this chord is another alternative version of A7 A7 Acider. This is a relatively easy chord and sounds more interesting (and much more powerful) than the ASUS2. A7 This chord is especially suitable for rock, blues and jazz. 2 bonus councilsThe guitar and -case are very common. This is one of those chords that still appear in all styles of music. In this free lesson you will learn how to play guitar and -kord on the guitar, beginners need to use 2 most important tips to learn and -chord 2 -Bon, with what you can make your A -korde sound better than 250,000 guitar students, Obtaining our first guitar tips and instructions directly in the mail: Click here to connect if you want to be a better guitarist. Click here for our guitar courses. The full name of the chord is: the key, but most people are simply called "for". The full quitar chord is as follows: Main (if you do not understand the above image, read our article "How to Read Guitar Chord fields in 60 seconds." Everything will be clear!), Absolute quitar for beginners. So what can you do to learn how to play the quitar fast? 2 Important tips on how to play guitar fingers as much as possible. Try to create a block that you can worry about as one move. It is important to play with your fingers should turn at a finger board at 90 degrees. Learn the 12 simplest novice chords with our famous free guide. Do music. »Learn 12 beginners -the firm version of each chord. This is our favorite guide and quickly improves the chord's ability. Our guitar courses are becoming a better guitarist: clicking here, they easily attend our guitar courses to play guitar and -chord. This very simple chord is called "ASUS2" and looks like this: ASUS2 is a great one version and is a great chord game batfrika. The best simple version of this chord is another alternative version and the guitar is A7. It is a relatively simple chord and has an interesting (and much stronger) sound than ASUS2. The A7 this chord is particularly good for the hand, blues and jazz. 2 Additional TipsWhen playing chords, remember that whatever version of the chord you play, you should only play on strings 1 through 5. Don't play the 6th string! Let's remember string numbers quickly: never be tempted to play AM (pronounce "minor") or AM7 (pronounce "minor popular chords and transversal (this is more for intermediate and advanced guitarists, so don't worry if you can't play them yet!) Here are some more cool A's. Take our 60 second quiz and get your results : take the quiz our guitar class shirts with cool guitar looks! Check out our gadgets: Click here to see our gadget shop. Want free guitar playing tips and video lessons for your host box? Join over 250,000 other people learning to play the guitar and sign up for our guitar journey. Find out how quickly everything is mounted, simply and effectively. We share ninja tips (for instant pleasure!) and timeless basics that will deepen your understanding. Popular Courses How To Learn To Play Guitar: 11 Step Plan For Beginners 10 Simple Songs For Beginners How Guitar Lessons Become A Better Guitarist - Click Here To Discover Our Guitar Lessons, Coolest Things For Guitar Learn More about the National Guitar Academy : Visit our about us YouTube channel for fun guitar movies. Join us on Facebook for daily guitar tips. Listen to our "Learn Guitar More about the National Guitar More a are 7 chords in tone. Each chord is rooted to a single note from the interval. TIP: Chords of any Durowo tone will always have the following pattern -Ull: i = major, vi = maj series, each has 7 notes with the right scales: Degree: 1 2 Å 4 Å 6 Å 7 Å 1 (eighth) Note: Starting from the primary data, we must regulate our triadi so that it is graded from each first detection along the first and 5th stop range of a certain first. So let's compare these notes with the A-DUR notes and we will have to equalize it to a note in the A-DUR GAME. Below are some examples that explain everything. Consider the fast three -Triads: Durowa Triad (Durawy) Degree 1 3 5 Molar Triad (Molar Agreements) Degree 1 3 5 Molar Triad (Durawy) Degree 1 c# triad: 1 â 3 Â 5So so our third note is A#, but we cannot get it because that note is not on the key of A. Note: â c# d# and â f# a# a b# b# c# triad: 1 Â B3 Â 5 Gives us the C# -goll Triads C#, E and G#, so it is a third chord C# -goll triads C#, so it is a third chord C# -goll triads C#, so it is a third chord C# -goll triads C#, so it is a third chord C# -goll triads C#, so it is a third chord triads C#, so it is a third chord triads C#, so it is our note. We take notes D, F# and A, eg. Triad, that is, the fourth agreement plays on the Dojor key. 3, 3 and 5 minor stairs, we must not change our third note in x because these notes are not c# d# f# triada key: 1 b3 Â Â Â Â Â Â Â therefore reduced the seventh agreement g# a key on a key. And now he should know the complexity of the agreements on the ENAL. Look at the guitar agreements on the ENAL. Look at the guitar agreements with other keys. The key key is the small dominant key, large substrate component and basic base, B, C ches, D, and, fâ ches one, a, b, c mark, d, e, fâ and gâ tent. The main signature is three acute. The relative minor is a minor and a minor parallel is a minor. The key of the duo is the only one in which the sixth Neapolitan agreement needs both apartment and natural accident 2 {\ displastyle {\ ha {2}}} (i.e. Supertonic flattened). A scale -stop: the restoration of the sound in the browser is not supported. You can download the audio file. The relics are positioned above the Legacy and bosses columns compared to the sign of the C G G -G key. However, the key to the tenor must have the main line of the book and much cheaper than C mark. Although in symphonic literature it is not as rare as the most clear keys (which have more than three chips), the symphonies in minorities are less common than those sharp keys such as D-Dur or G-Dur. Beethoven 7 in Symphony, Bruckner 6 in Symphony is almost a complete list. In the time of romance this is in the key. The Clarinet Concerto and Mozart Clarinet Quintet settled into the 23 Piano Concertos and generally used Mozart clarinets in a major tone rather than any other tone except E major. In addition, there is the upper part of the Tchaikovski Violin Concerto. Touche A is often seen in chamber music and other curls that prefer clear keys. Trout Quintet No. by Franz Schubert and Piano Quintet. 2 Antonín Dvořák is both great. Johannes Brahms, César Franck and Gabriel Fauré wrote sonatas and grand violins. Regarding the Beethoven Peter Cropper Sonata, Kreutzer said that the middle finger is "the most complete earth key." [2] according to his lover; [3] For orchestra and major works, the tympanic sits on A and E in the fifth interval rather than a quarter of the pitch, as is the case with most other keys. Hector Berlioz complained of the habit of the time that Timpals given to A and E were given one-fifth of the other. [4] See also notable and main compositions: Symphony no. 29, K. 201 Sonata for Piano no. 11, K 331 String Quartet no. 18, K. 464 Piano no. 23, K. 488 for Clarinet Q. 581 Concert for Clarinet, K. 622 Ludwig Van Beethoven Symphony n. 7, op. Sonata for violin no. 9, op. 47 Sonata for Violi Piano, D 664 Piano. 20, D. 959 Felix Mendelsshn Symphony No. 4, op. 90 ("Italian") Frédéric Chopin Polonhesis, op. Opening ("Military") 40/1, op. 28/7 Franz Liszt Piano Concert No. 2, p. 125 Johannes Brahms Serenade No. 2, op. 16 Sonatas for Violin 2°2, op. 100 ("Thoune") Piano No. 2, Op. 26 César Franck Sonata for Violin Anton Bruckner Symphony N° 6 Cmile Waldteufel Les Patinors Valfor, op. 183 Sonata for Piano, Sergei Prokofiev No. 6, op. 82 Dmitri Chostakovitch N° 2 String Quartet, Op. 68 Symphony no. 15, op. 141 See also Titles and Symbols of Major and Minor Deals (Music) Deals (Popular Music) Reference ^ Mark(2000). "Color Characteristics of Eâ-Major's Works in the Classical Era". The spectrum of music theory. 22 (2): 178. JSTORâ 745959. ^ Peter Ropper, "Beethoven's Violin Sonata in major op.47 'Kreutzer': First Movement", Strahd, March 2009, p. Rochester Press, p. Extract Commons from "/w/index.php?title=a major&oldid=1119219112"